

5 February 2024

Managing Director's Webinar Presentation

Southern Palladium Limited (ASX Code: SPD and JSE Code: SDL) releases the Managing Director's Webinar Presentation for the Company's Investor Webinar which is to be held at 4.15 pm AEDT today.

Anyone wishing to attend the webinar must register using the below link.

Webinar Details

Date and time: 4:15 PM AEDT (1:15 PM AWST) (7:15 AM South Africa) on Monday, 5 February 2024

Register via: https://us02web.zoom.us/webinar/register/WN aV-QqUIpR12Qv45w30avng

Authorised by the Company Secretary.

For further information, please contact:

Johan Odendaal
Managing Director
Southern Palladium

Phone: +27 82 557 6088

Email: johan.odendaal@southernpalladium.com

Media & investor relations inquiries: Sam Jacobs, Six Degrees Investor Relations: +61 423 755 909



Follow @SouthernPalladium on Twitter



Follow Southern Palladium on LinkedIn

About Southern Palladium:

Southern Palladium Limited (ASX:SPD, JSE:SDL) is a dual-listed platinum group metal (PGM) company developing the advanced Bengwenyama PGM project, particularly rich in palladium/rhodium, in South Africa. The project is located on the Eastern Limb of the Bushveld Complex, which contains more than 70% of the world's known Platinum Group Metal (PGM) Resources.

The Company, holding a 70% stake in the project, will primarily concentrate on delivering a Pre-Feasibility study. Additionally, following the completion of a geophysical survey conducted in 2022 and the September 2023 submission of the Mining Right application, they will oversee the completion of the diamond drill programme initiated in August 2022, along with several other concurrent technical studies.

Bengwenyama presents a substantial opportunity in the global PGM market. Previous exploration efforts have already yielded a JORC 2012-compliant Inferred Mineral Resource of 25.12Moz within two ore horizons—the UG2 chromitite and Merensky Reef, achieved in 2023.

Moreover, an assessment conducted by mining industry consultants CSA Global in 2021, has identified a significant exploration target beyond the currently explored area. The Company is led by a seasoned on-ground management team, including some of South Africa's most distinguished mining industry executives.

JORC Compliance Statement

The information is extracted from the report entitled "Bengwenyama drilling and PFS progress update: Combined PGE Mineral Resource now totals 25.1Moz (7E basis)' created on 10 July 2023 and is available to view on www.southernpalladium.com. The company confirms that it is not aware of any new information or data that materially affects the information included in the original market announcement and, in the case of estimates of Mineral Resources or Ore Reserves, that all material assumptions and technical parameters underpinning the estimates in the relevant market announcement continue to apply and have not materially changed. The company confirms that the form and context in which the Competent Person's findings are presented have not been materially modified from the original market announcement.



BENGWENYAMA PROJECT SCOPING STUDY THE NEXT SIGNIFICANT PGM PRODUCER ON THE EASTERN LIMB

INVESTOR UPDATE | FEBRUARY 2024 | ASX: SPD | JSE: SDL

DISCLAIMER



The following disclaimer applies to this investor presentation (Presentation). You should read this disclaimer carefully before reading or making any other use of this Presentation or any information contained in this Presentation. By accepting this Presentation, you represent and warrant that you are entitled to receive this Presentation in accordance with the restrictions, and agree to be bound by the limitations, contained within it. This presentation has been prepared by Southern Palladium Limited ACN 646 391 89 (Company) for the purposes of its non-deal roadshow.

This Presentation contains summary information about the Company and its subsidiaries (Group) and their activities which is current only as at the date of this Presentation. The information in this Presentation is of a general nature and does not purport to be complete or comprise all the information which a prospective investor may require in evaluating a possible investment in the Company or that would be required in a prospectus or other disclosure document prepared in accordance with the requirements of the Corporations Act 2001 (Cth) (Corporations Act). The distribution of this Presentation (including an electronic copy) outside Australia may be restricted by law. If you come into possession of this Presentation, you should observe such restrictions and seek your own advice on such restrictions. Any non-compliance with these restrictions may contravene applicable securities laws.

The information contained in this Presentation is not financial product, investment, legal, taxation or other advice or any recommendation to acquire securities in the Company. No reliance may be placed for any purpose whatsoever on the information contained in this Presentation. This Presentation does not and will not form any part of any contract for the acquisition of securities in the Company. This Presentation has been prepared without taking into account your investment objectives, financial situation or particular needs. Before making an investment decision, you should make your own enquiries and investigations, and consider whether it is a suitable investment for you in light of your own investment objectives, financial situation and particular needs, having regard to the merits or risks involved. An investment in securities in the Company is subject to investment and other known and unknown risks, some of which are beyond the control of the Group. The Company does not guarantee any particular rate of return or the performance of its securities, nor does it guarantee any particular tax treatment. You should carefully consider the risks outlined in this Presentation before making an investment decision.

This Presentation contains forward looking statements, including statements regarding the Company's intentions, beliefs or current expectations about the Group's business and operations, and market conditions. Forward looking statements can generally be identified using forward looking words such as, "expect", "anticipate", "likely", "intend", "should", "could", "may", "predict", "plan", "propose", "will", "believe", "forecast", "estimate", "target" and other similar expressions. Forward looking statements are provided as a general guide only and should not be relied upon as an indication or guarantee of future performance. Forward looking statements involve known and unknown risks. uncertainties, assumptions and contingencies which are subject to change without notice, as are statements about market and industry trends which are based on interpretations of current market conditions. Actual results, performance or achievements may vary materially from any forward looking statements and the assumptions on which statements are based. Except as required by law or regulation, the Group disclaims all obligations to update publicly any forward looking statements, whether as a result of new information, future events or results or otherwise. Past performance information given in this Presentation is given for illustrative purposes only and should not be relied upon as an indication of future performance.

Certain market and industry data used in connection with this Presentation may have been obtained from research, surveys or studies conducted by third parties, including industry or general publications. Neither the Group nor its representatives have independently verified any such market or industry data provided by third parties or industry or general publications. No representation or warranty, express or implied, is made as to its fairness, accuracy, correctness, completeness or adequacy.

None of the Group's advisers, directors, officers, employees or agents have authorised, permitted or caused the issue, dispatch or provision of this Presentation nor, except to the extent referred to in this Presentation, made or purported to make any statement in this Presentation. To the maximum extent permitted by law, the Group and its advisers expressly disclaim all liabilities and responsibility in respect of any expenses, losses, damages or costs incurred by any recipient as a result of the use or reliance on anything contained in or omitted from the information in this Presentation, including, without limitation, any liability arising from fault or negligence or otherwise, and make no representation or warranty, express or implied, as to the fairness, currency, accuracy, reliability or completeness of the information contained in this Presentation.

This Presentation does not constitute an offer to sell, or the solicitation of an offer to buy, any securities in the United States. This Presentation may not be distributed or released in the United States. Securities in the Company have not been, nor will be, registered under the U.S. Securities Act of 1933, as amended (U.S. Securities Act) or the securities laws of any state or other jurisdiction of the United States. Accordingly, the securities in the Company may not be offered or sold, directly or indirectly to, persons in the United States or persons who are acting for the account or benefit of a person in the United States unless they have been registered under the U.S. Securities Act (which the Company has no obligation to do so or procure) or in a transaction exempt from, or not subject to, the registration requirements of the U.S. Securities Act and any other applicable U.S. state securities laws.

All dollar values are in Australian dollars, unless otherwise stated.

SOUTHERN PALLADIUM

OUR PURPOSE – CREATE SHARED VALUE THROUGH COOPERATIVE PARTNERSHIP

Create Stakeholder Value



- Timely and efficient delivery of a significant new mine
- **Environmental Responsibility**
- Uphold the highest safety standards.

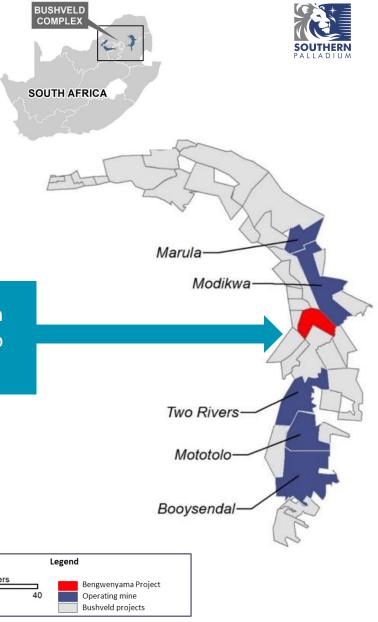
THE BENGWENYAMA **PROJECT**

PGM project in the heart of the Eastern Limb of the Bushveld Complex adjacent to Tier 1 Operations

Boosting South Africa's resources economy



- Community Based Partnership
- 4,000 jobs to be created with a 5x Multiplier effect
- ~ USD2bn in tax and royalties over LoM



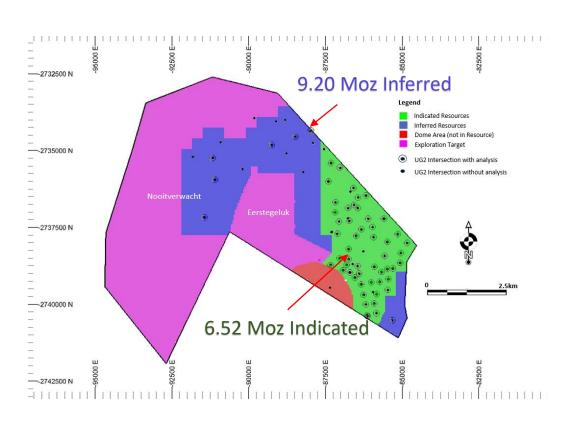
BENGWENYAMA PROJECT KEY FEATURES



KEY OUTCOMES FROM THE INDEPENDENT MINXCON SCOPING STUDY:

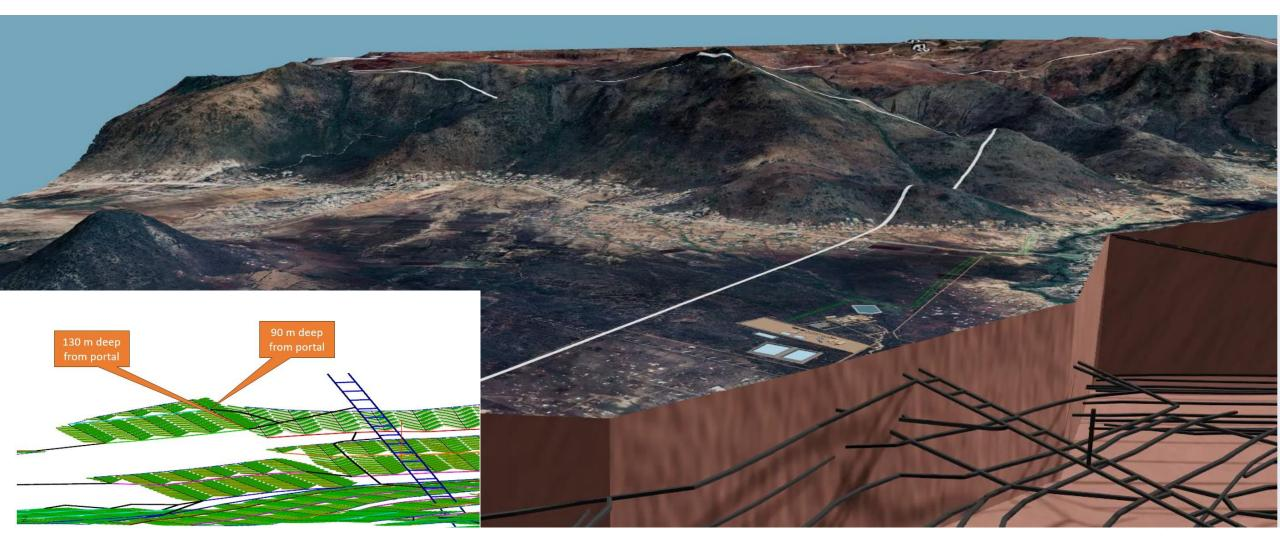
- +30-year mine life averaging 330,000 ozpa PGM (6E) from the
 UG2 Reef
- Total mining inventory of 10.9Moz. 54% (5.8Moz) at Indicated status
- Low capital intensity (US\$403m Peak funding requirement)
- First quartile cash costs (US\$717/oz) assisted by:
 - High orebody grade (6.55g/t, 7E)
 - Shallow intersect of the orebody (100-500m)
 - · Proximity of water, power, skilled workforce
- Conventional hybrid mining methods proposed
- Conventional processing plant: metallurgy typical of Eastern Limb UG2
 - Likely sale of `180g/t concentrate to third party smelters.
 Chrome to be exported.
- Additional UG2 resource potential. No value attributed to Merensky Reef (9.5Moz)

Total Merensky Reef and UG2 Reef Resource: 26.22 Moz (7E)



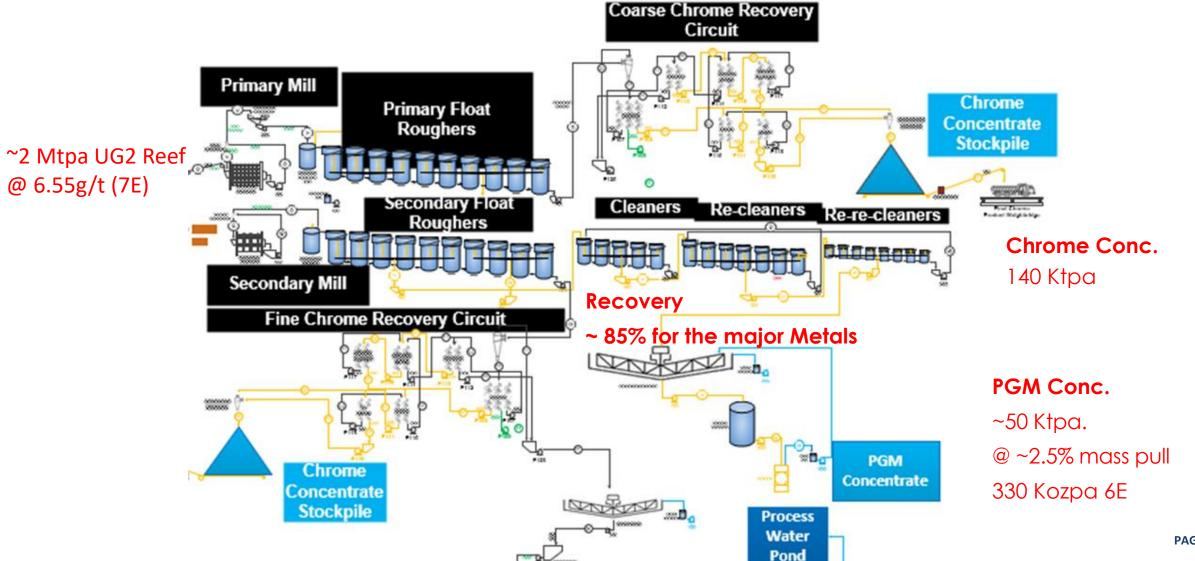
BENGWENYAMA: CONCEPTUAL LAYOUT OF MINE SITE

HYBRID MINING – CONVENTIONAL STOPING WITH MECHANISED DEVELOPMENT 2 MILLION TONNES PER YEAR AT FULL PRODUCTION RATE



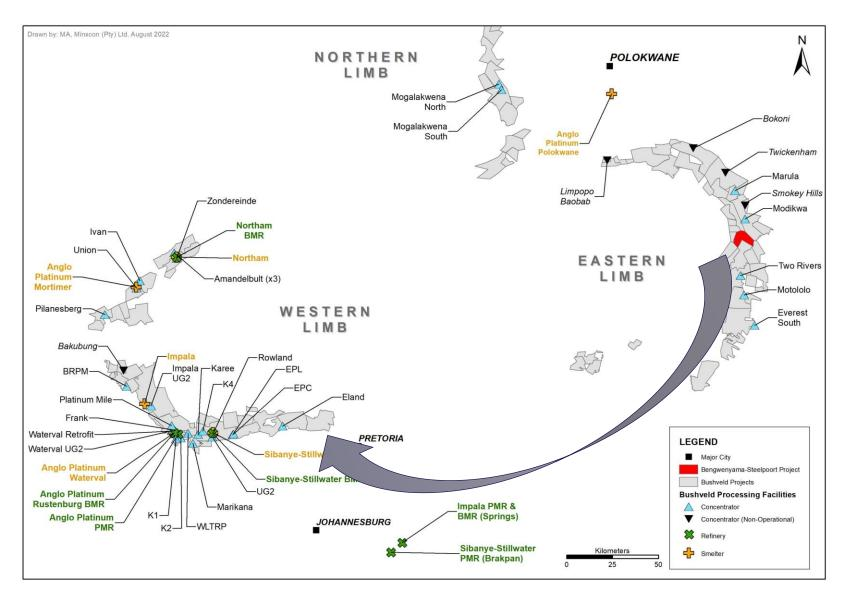
BENGWENYAMA: PLANT LAYOUT

CONVENTIONAL MF2 PLANT DELIVERING 85% RECOVERIES



BENGWENYAMA: SMELTER AND REFINERS

WELL-ESTABLISHED DOWNSTREAM REFINING PROCESS FOR PGM CONCENTRATE WITHIN SOUTH AFRICA



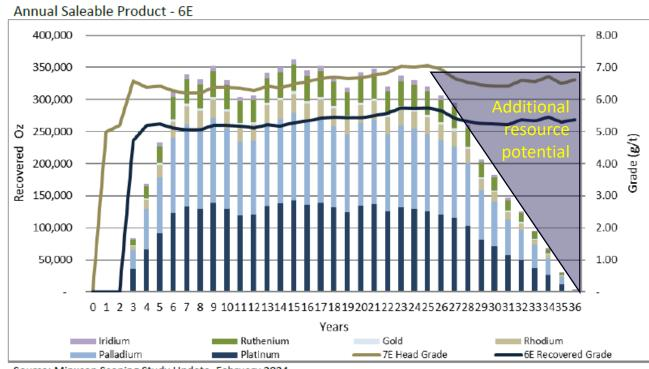
BENGWENYAMA KEY PROJECT RESULTS




MINING INVENTORY TOTALS 11 MILLION OUNCES AT 6.55G/T (7E)

Minimo Income	Tonnes	Grade 4E	Grade 7E	Content 4E	Content 7E	Contribution
Mining Inventory	Mt	g/t	g/t	Koz	Koz	%
Indicated	28.04	5.36	6.47	4,837	5,830	54%
Inferred	19.69	5.50	6.66	3,481	4,215	38%
Exploration Target	4.17	5.43	6.59	724	883	8%
Total	51.90	5.42	6.55	9,042	10,928	100%

~ 79% of the tonnes in the payback period in the Indicated Mineral Resource category with the remainder in inferred. There is still a total of 4.8 Moz 7E indicated (~80% of the indicated mining inventory) in the mine plan after the payback period.





Source: Minxcon Scoping Study Update, February 2024

BENGWENYAMA KEY PROJECT RESULTS



330KOZ PGM PER YEAR AT US\$771/OZ. NPV₈ OF US\$700M POST TAX

2 Mtpa UG2 Reef

PGM Concentrate (LOM avg)

50 Kt p.a. @ 2.5% mass pull

Annual production (LOM avg)

330 Koz p.a. 6E

130 Koz p.a. Pt

125 Koz p.a. Pd

27 Koz p.a. Rh

4 Koz p.a. Au

+ Ru, Ir, Ni, Cu

Chrome Conc.

140 Kt p.a.

Peak Funding Requirement

USD403 million (incl. ~15% contingency)

EBITDA (LOM avg)

USD200 million pa

Free cashflow (post-tax)

USD135 million p.a.

Costs (LOM avg)

Cash Costs - USD717/ 6E oz AISC - USD836/ 6E oz $NPV_{8\%}$ (post-tax)

USD700 million *

IRR (post-tax)

21%

Payback period

4.5 years

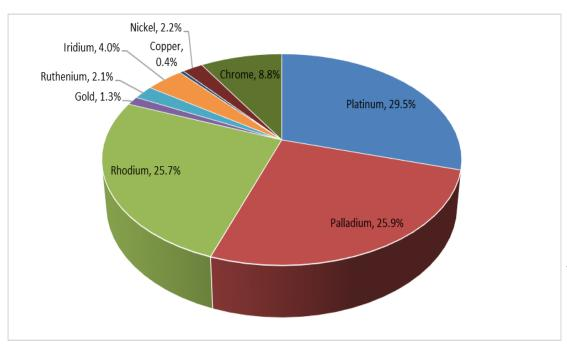
(from start of plant production)

EBITDA margin

43%

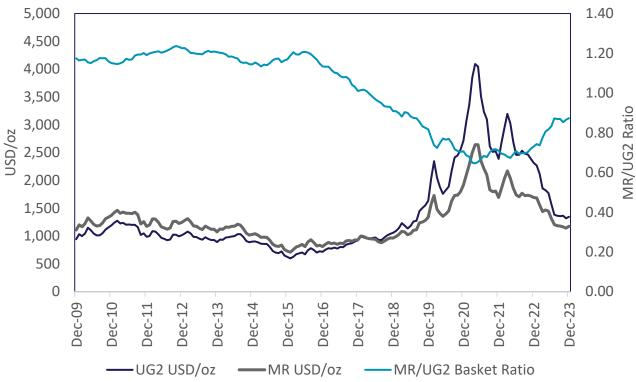
BENGWENYAMA: NEARLY 90% OF REVENUES DRIVEN BY PLATINUM, PALLADIUM, RHODIUM AND A CHROME BY-PRODUCT





"The Bengwenyama project does not require nickel and copper credits to be economic"

Basket Price: USD1400/6E Oz



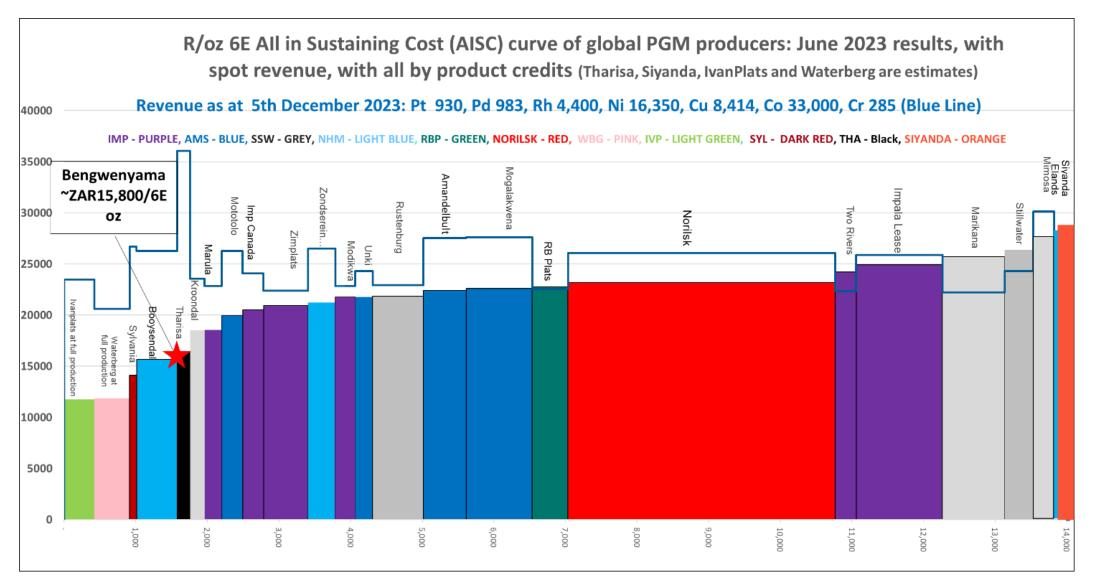
BENGWENYAMA: IT'S ALL ABOUT THE GRADE



		Tonnes		Production 4E		
Company	Mine/Project	Milled	Grade 4E	p.a	AISC	AISC
		Mtpa	g/t	kozpa	ZAR/t	USD/4E oz
Member of the Implats Group	Marula	2.0	3.78	210	2,200	1,150
AngloAmerican PLATINUM African Rainbow Minerals	Modikwa	2.6	3.58	240	2,700	1,550
SOUTHERN PALLADIUM	Bengwenyama	2.0	5.42	290	2,706	970
Member of the implats Group	Two Rivers	3.6	2.54	240	2,050*	1,650
African Rainbow Minerals Anglo American PLATINUM	Mototolo	2.8	3.36	250	2,250	1,450
NORTHAM PLATINUM HOLDINGS LIMITED	Booysendal	6.4	2.48	450	1,550	1,200







BENGWENYAMA PROJECT SENSITIVITIES

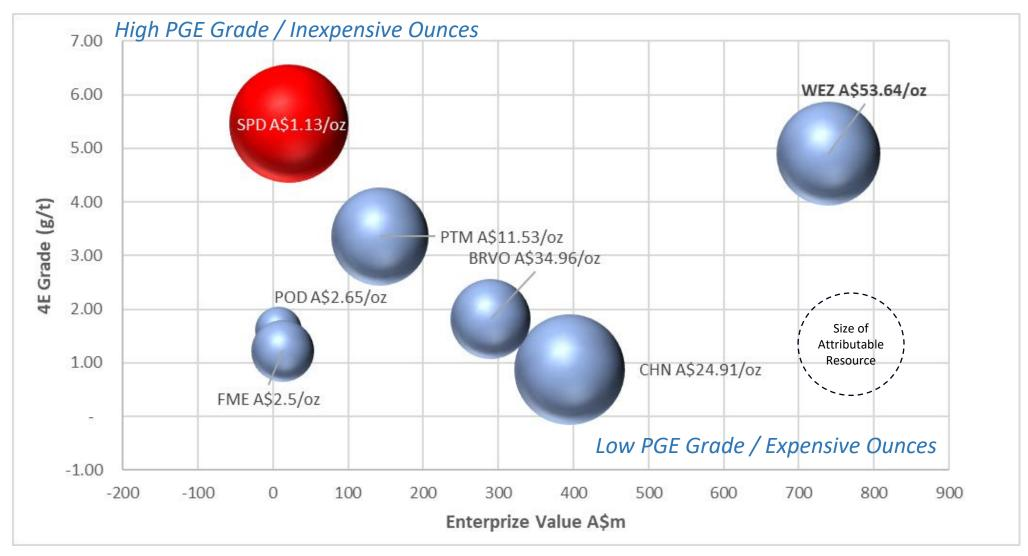


A 10% UPLIFT IN PGM PRICES DRIVES A 30% INCREASE IN NPV₈ TO +US\$900M

Change in 6E PGM Price	-10%	-5%	Base	+5%	+10%
Pt Price (USD/oz)	1,080	1,140	1,200	1,260	1,320
Pd Price (USD/oz)	990	1,045	1,100	1,155	1,210
Rhodium Price (USD/oz)	4,500	4,750	5,000	5,250	5,500
Gold Price (USD/oz)	1,620	1,710	1,800	1,890	1,980
Ruthenium (USD/oz)	423	447	470	494	517
Iridium (USD/oz)	4,500	4,750	5,000	5,250	5,500
Basket PGM 6E Price (USD/oz)	1,345	1,420	1,495	1,570	1,644
NPV8% - Pre-Tax (USDm)	744	894	1,043	1,193	1,342
IRR - Pre-Tax (%)	20%	22%	24%	25%	27%
NPV8% - Post Tax (USDm)	486	592	698	803	908
IRR - Post Tax (%)	17%	19%	21%	22%	24%
Payback Period (From Start of Plant Production)	5.3	4.9	4.5	4.2	4.0
Project Cashflow - Post Tax	2,432	2,782	3,132	3,482	3,832

BENGWENYAMA: VERY INEXPENSIVE OUNCES AND NOW WITH AN ATTRACTIVE SCOPING STUDY





ADVANCING BENGWENYAMA TO PRODUCTION: NEXT STEPS



H1 2024

 Lodge Environmental Impact Assessment (EIA) for Mining Right Application process

H2 2024

 Completion of PFS to be fully funded from existing cash reserves

2026-2028

- Construction to commence 2026
- 2 year construction period
- Concurrent mine development

H2 2024

 Completion of infill drill program for upcoming Pre-Feasibility Study

2025

- Final decision on MRA
- Completion of Feasibility Study
- Final Investment Decision

OUR ACHIEVEMENTS AND GOALS PROJECT DELIVERY ON-TIME AND ON-BUDGET



















Community A\$19m meetings raised in IPO June 2022

Drilling Drilling
n Commenced Intersects
e UG2 Reef

Drilling Far East
Intersects Block
UG2 Reef Discovery

Far East Reso Block increa Discovery 349 25.13

Resource increases by 34% to 25.12Moz

Submit Mining Right Application

2nd Interim
Resource
Estimate
doubles
Indicated

Updated Scoping Study

Complete Fe

Feasibility Con and FID

Construction Starts

















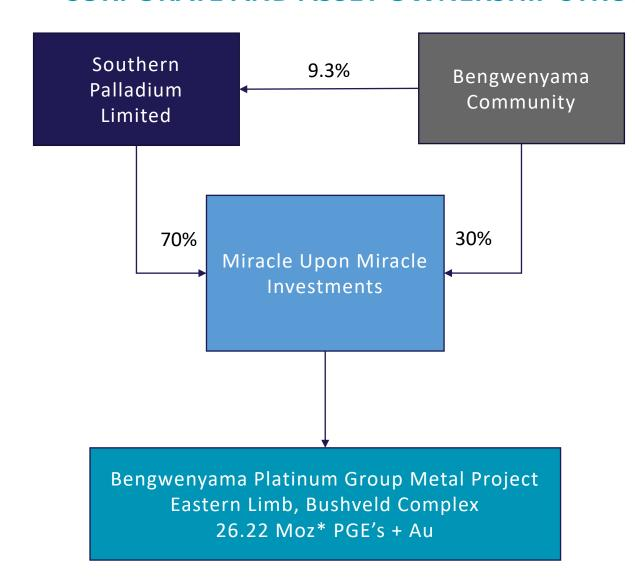


	2021/22	Jun 2022	Aug 2022	Sep 2022	Mar 2023	Jun 2023	Sep 2023	4Q 2023	1Q 2024	2H 2024	2025/2	026
	Fully Funded											
2022				123			2024		2025/26			

SOUTHERN PALLADIUM LIMITED (ASX:SPD,JSE:SDL)

CORPORATE AND ASSET OWNERSHIP STRUCTURE





BOARD OF DIRECTORS – SOUTHERN PALLADIUM ('SPD')



Roger Baxter Non-Executive Chairperson



Johan Odendaal Managing Director CEO MUM

NON-EXECUTIVE DIRECTORS
Mike Stirzaker NED MUM
Daan van Heerden NED MUM
Rob Thomson
Geoff Hiller
COMPANY SECRETARY
Andrew Cooke

BOARD OF DIRECTORS - MIRACLE UPON MIRACLE ('MUM')



Adv. Lindi Nkosi-Thomas Non-Executive Chairperson



Daniel Nkosi
Executive Director –
Site Manager and
Community Affairs



Joel Nkosi
Non-Executive
Director, Deputy
Chairman
Bengwenyama
Traditional Council

EXPLORATION MANAGERS: Minxcon – Uwe Engelmann

Capital Structure Summary				
Total number of shares issued	89.75m			
Market cap @ A\$0.37 cps	A\$33.2m			
Cash at Bank (31 December 2023)	A\$8.9m			
Enterprise Value	A\$24.3m			
Founder Deferred Shares*	1.2m			
Options with exercise price (A\$0.875) at 75% premium to IPO issue price	7.34m			

^{*} Issued if at least 2,000,000 oz of PGM (4E) Reserves have been identified, comprising at least 15 million tonnes and a grade of at least 3.0 grams per tonne within four years after the IPO date

PGM DYNAMICS ARE EXPERIENCING A CHANGE

- Platinum market to remain undersupplied throughout 2025 to 2028.
- Concerns about the long-term sustainability of several operations
- Restructuring unprofitable supply which could lead to deeper deficits
- WPIC estimates that 25% of operations showing neg. margins.







OUR FUTURE IS GREEN

Green movement has sparked a significant renewed interest in **Platinum**

- RISING DEMAND FOR ALL PGMS
- Autocatalysts: Less economic incentive to substitute platinum for palladium in new vehicles
- Increasing confidence in hydrogen's role in decarbonising our world.
- FCEV is finding traction



PGM USE IN VEHICLES



APPLICATION

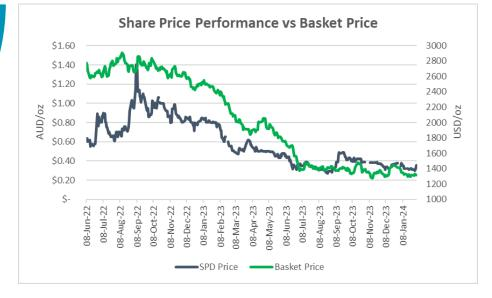
Autocatalysts in Internal Combustion Engine ("ICE") (Palladium, Platinum and **Rhodium** still the biggest driver)



Green hydrogen Production (PEM) (Platinum and Iridium)



Fuel cells (Platinum)



INVESTMENT SUMMARY





LOCATION



UNLOCKING POTENTIAL



GREEN ECONOMY



MANAGEMENT TEAM



RAPID ADVANCEMENT



ATTRACTIVE VALUE

- The right address amongst Tier 1 operations
- Excellent access to infrastructure
- Scoping Study outlines significant upside
- Focus is now to improve knowledge of the Northern Horst Block
- Global carbon reduction and ICE emission control has stimulated renewed interest in PGMs
- Management team with an outstanding track record in PGMs, South Africa, mine project development and mining experience
- Resource upgrade and Scoping Study completed on time
- Independently reviewed pre-feasibility by 2nd Half of 2024
- Financial advisors appointed to evaluate funding options
- Project appears to be very robust.
- Very inexpensive EV/resource oz.
- Undervalued Tier 1 PGM opportunity

